THE VIEWFINDER



PPS MONTHLY NEWSLETTER

ANITA ERSCHEN-PAPPAS
VIEWFINDER EDITOR
VIEWFINDERPPS@GMAIL.COM



APRIL ADVENTURES

If you are looking for inspiration to create something new with your gear, try landscape photography, or discover night photography, this issue provides some suggestions for the month of April. Refer to Program for description about the upcoming general meeting, and venture out to the SPARK PHOTO FESTIVAL exhibits for a variety of photographic approaches. Linda Cardona and Margaret Hamilton also have reception dates for their exhibits.

Wayne Montgomery has included some information on a Seestar telescope for night photography. The April outing will take us to Ken Reid Conservation Area to capture some wildlife or scenery. The remaining themes for this season are "from a low angle" and "bokeh", so keep those in mind as you approach the outing if these themes inspire you.

Enjoy this issue and have a fun April!

DEAN PAPPAS
PRESIDENT
PRESPPS@GMAIL.COM



THE PRESIDENT

It has been an honour to have served as President this past season. I know everyone here has a great enthusiasm for photography. It's been a joy to be part of this club.

I did want to remind people that there will be many executive positions open for next year's board. I encourage you to help out your club and offer to sit on the executive committee.

APRIL 2024 THE VIEWFINDER

GUY RIDGWAY PROGRAM DIRECTOR PROGRAMPPS@GMAIL.COM



We are thrilled to have local photographer, Arnold Zageris give his presentation, "Antarctica" for our April meeting.

Arnold is a retired biology teacher who specializes in large format photography. He credits his extraordinary images to waiting for the right light and finding the best composition to complete his vision.

His work is showcased in the National Gallery of Canada, and he has exhibited his photographs across Canada. Zageris is a world traveller who currently lives in Peterborough, Ontario.

Arnold's time in Antarctica stretched over thirteen years, equipped with his cameras: a 25mm digital and an old 4X5 view camera. In this presentation, he will share his vision with this photographic exploration of a land that can only be called sublime.



April 2 In-Person Meeting 7:00 pm Featuring Arnold Zageris

Note: This meeting will be held in the Lions Centre's Sisson Room. Enter by the glass door to the left of the building's main door.

Arnold has authored three large format photography books, which have received stellar reviews:

On the Labrador (2013), Antarctica: South of 60°S latitude parallel (2016), and Iceland: Born of lava chiseled by ice (2021).

"Breathtaking in its superlatives, Antarctica mesmerizes visitors with its compelling beauty, awe-inspiring landscapes and imposing grandeur. No continent is its equal. Antarctica has the heights, the winds, the climate and the aridity. Moreover, its ever-changing and elusive light can paint and transform the spectacle with often fantastical shapes and colours. From the delicate tingling sounds of tiny ice crystals to the majesty of its towering peaks, and the ferocity of its relentless storms, Antarctica animates, inspires, and humbles."

Excerpt from book, "Antarctica"



Be sure to view his short video about an incredible story behind one of his most compelling Antarctic images, "Dancing Adelies", here: https://youtu.be/SgYSb_5c-Il?feature=shared

GUY RIDGWAY PROGRAM DIRECTOR PROGRAMPPS@GMAIL.COM



PROGRAM NOTES CONT'D

Antarctic Images by Arnold Zageris







APRIL OUTING

ANITA ERSCHEN-PAPPAS OUTINGS CO-DIRECTOR VIEWFINDERPPS@GMAIL.COM



Ken Reid Conservation Area 277 Kenrei Rd. Lindsay

Friday, April 12, 2024 Meet at 11:30am Parking lot at Administrative Centre Parking \$4.00

There is a variety of flora, fauna and wildlife to capture at this conservation area. Situated north of Hwy 7 and east of Hwy 35, a total of 12km of trails, with boardwalks and lookouts will surely provide opportunities for photography and muddy adventures.

Some varieties of birds you may see are Kingfishers, Herons, Great Egret and Swans. Bears are apparently active between April and November.

There are several parking areas, but we will meet at the Administrative Centre at the beginning of the outing for a group picture.



DAVID HELMER MEMBER AT LARGE



CHALLENGE LOCATION OUTING MARCH/APRIL

RAILWAY SWING BRIDGE OVER THE CANAL



The challenge is an image of a structural item of the railway swing bridge over the canal between Lock 20 and the Liftlock.

This could be the steel, gears or the rail. The best parking is off of Ashburnham Road.

Please submit your images by April 30, 2024 to the Bimonthly Location Challenge Dropbox link.



Image by David Helmer

APRIL 2024 THE VIEWFINDER

LINDA CARDONA
MEMBERSHIP DIRECTOR
MEMBERPPS@GMAIL.COM



MEMBERSHIP NOTES

- Guests can attend two free meetings. If you know someone that would like to come to a PPS meeting as a guest, please have them contact me at memberpps@gmail.com.
- The PPS website includes Membership Information, Resources, Dropbox image submission links, a gallery of our members' images, and so much more. The Member Galleries are a chance for each member to display some of their best work.

We would love to have more members start their own galleries to show some of their best work. It's as easy as 1,2,3!

- I. Choose your best images (as many as you'd like)
- 2. Name the JPEG images as follows: "<your name> <image title>.jpg"
- 3. Submit your images to the "Website Gallery Images" Dropbox link here: www.dropbox.com/request/IooqKwCgDlsOCD6oJlpm

To make files easier to manage, the best practice is to resize your images: 1024px on the longest edge, regardless of image orientation (landscape or portrait). Otherwise, simply submit your images with any size and we'll take care of it.

SUE STARR SOCIAL MEDIA DIRECTOR



SOCIAL MEDIA NOTES

Our Facebook page is a good source of information regarding upcoming meetings, photo submission deadlines, items for sale, etc. Facebook is also a good forum to share your images. Please feel free to do so. Only our group members will be able to access your posts.

If you have any questions, please do not hesitate to contact me at: its_all_good_2day@hotmail.com

Thanks,

Sue

NEWS AND UPDATES

Welcome



Do you want to be sure to get all of the SPARK news first? Click here to sign up for our e-newsletter and follow along on social.

SPARK Photo Festival



Linda Cardona Nature's Glory

Location: Empress Gardens

131 Charlotte Street, Ptbo

Dates: April 1 - 30, 11:00am - 7:00pm daily

Reception: Sunday April 21, 4:00 - 6:00pm

SPARK

Two of our members have SPARK exhibits during the month of April.

They each have receptions, both located in downtown Peterborough. What an exciting way to start off the Spring season!



SPARK PHOTO FESTIVAL RECEPTION OF

MARGARET HAMILTON
EXHIBITED AT:
CHASING THE CHEESE
330 CHARLOTTE STREET
PETERBOROUGH, ONTARIO
SATURDAY, APRIL 13, 2024
2:00 PM - 4:00 PM
marghamilton@nexicom.net
705-874-0565

NEWS AND UPDATES

ROM EXHIBIT RUNNING THROUGH TO MAY 26, 2024




IMAGE BY MAX WAUGH

WILDLIFE PHOTOGRAPHER OF THE YEAR 2023

Each year, aspiring photographers of all ages and skill levels submit tens of thousands of images in the annual international Wildlife Photographer of the Year competition. Organized by the Natural History Museum in London, UK, one hundred remarkable images from this year's competition — the best of the best — will be on view at ROM this fall.

The ROM has kindly offered PPS members a 15% discount off ROM admission. The promo code is PPSROM and valid until May 26, 2024. Buy your tickets at rom.on.ca. For further details, contact promotions@rom.on.ca.

FUNDRAISER FOR TRENT VALLEY ARCHIVES



Our longtime, past executive and current PPS members, Ed and Suzanne Schroeter, have been working diligently on a play to be showcased at Market Hall in Peterborough, May 15 and 16, 7:30 pm.

There will also be two matinees on May 15 for school groups interested.

What a great way to support local groups, creatives and fellow members of the PPS!

For further info, please contact the email below.

SKY PHOTOGRAPHY WITH THE SEESTAR S50 SMART TELESCOPE BY WAYNE MONTGOMERY

The Seestar S₅₀ is the latest generation of smart scopes operating on the Android platform (you can use a cell phone or tablet, but the associated app will not function on desktop computers.)

It is user friendly, with an easy set-up in a matter of a few minutes. The one big advantage is you do not have to know the night sky. The scope offers the best viewer for a selected object during the current night and includes a list of other objects you may want to see.

The scope offers a variety of viewing options: Stargazing, Lunar, Solar, Planets and Scenery. The Seestar on Planet features does not give a vivid image, as compared to a dedicated "Go To" scope.

What comes in the box:

- Seestar S50, tripod, USB C cable, and solar filter. The case is well constructed of shock proof material.
- The mini tripod is well constructed (of sturdy design) and can be affixed to a full-sized tripod (using a 3/8 male adaptor on the scope body to a 1/4 female adaptor on the tripod.

The scope is light weight, easy to handle, and the carry case is made of shock proof material.





SEESTAR S50

CAPTURE OF THE SUN

IMAGES BY WAYNE MONTGOMERY

Advantages:

Easy to operate. One big advantage is that the Seestar uses a Wi-Fi connection. You do not have to be out in the cold or fight off a wall of mosquitos in the summer. You can be inside, making your exploration of the night sky more enjoyable.

The rechargeable battery life is about six hours. There is a built-in dew heater (a great feature). However, using the heater will place an additional burden on the battery. My own nightly viewing does not exceed a couple of hours. As with all electronics, exposure to cold weather influences batter life. The battery is charged using the USB C cable.

At this time, I do not know if the scope can be operated with an external power supply and I am reaching out to others who own this model to verify.

How much does it cost:

It is very reasonably priced at \$629.00 CDN. I ordered it from a telescope dealer in Toronto and it arrived in two days.

YouTube offers several tutorials on the Seestar S₅o. The Seestar Facebook group can be found here: https://www.facebook.com/groups/seestar/


What can I see and photograph?

The Sun and Moon

The Horsehead Nebula (1375 light years from Earth)
The Andromeda Galaxy (M31, 2.5 million light years from Earth)

The Orion Nebula (M₄₂, 1344 light years from Earth) The Seestar S₅₀ includes a live stacking function, capturing images at 10-second intervals: The images are combined (stacked), which results in better colour, detail, and less noise.

Beyond the Shutter Crossword <u>Solution</u> by Anita



(decisive) 2. Cartier-Bresson chose this moment

32, too high, too noisy

29. it's all in the way you look at it

31. he loves owls and eagles in the region

(aperture) 3, f/8

(perspective)

(Ellis)

(ISO)

(Rogers Cove) 4, a local beach

(still) 5. life on the table

DOWN

(ND) 6. not a coffee filter

(Liftlock) 8, water rises on the Otonabee

(Isolated) 9, title image by Cole Thompson on page 6 in June 2022 Viewfinder

(artificial) 11. the elusive intelligence

(film) 12. black and white or colour

(mirrorless) 16. reflecting on less

(Warhol) 18. Campbell Soup and Polaroids

(analog) 19. not digital

(RAW) 20. pure digital file

(phone) 22. the slim sensor

(triangle) 24. geometry of exposure

(frozen) 25, themed movie in March

(slideshow) 26. a monthly projected outcome

(tripod) 30. steady and grounded

Mope you all enjoyed it!

PPS Executive Committee





































the parting shot



Moody Spring by Anita Erschen-Pappas